


Pineapple



Combining extreme strength and durability with a welcoming aesthetic, the pioneering Ryno range was first introduced over a decade ago, starting with a revolutionary heavily weighted Ryno dining table.

The addition of the Ryno Combo table brings further flexibility to the range, which is available in three different top sizes (2 of which are wheelchair accessible), along with a wide range of versatile base colors.

Like all Ryno products, the Combo table base is made from waterproof, impact-resistant rotationally molded polyethylene,

molded from a single-piece which ensures there are no joints or seams that could otherwise become points of weakness.

Compared with a conventional table with four legs, the Combo table's monobloc pedestal base design reduces the risk of damage and helps to protect users and staff from harm.

Table tops are available in a surface choice of Gray or Hickory, surrounded by a soft-touch polyurethane edge. Additional options include laminate tops with matching edges, or a stylish bevelled plywood edge.



RYNO[®] COMBO TABLE



Ryno Combo table with 37.8 x 37.8in top 1RYTP1 31.5H | 37.8W | 37.8D (in)

Standard weight: 70.5lbs Weighted option: 264.5lbs



Ryno Combo table with 47.2 x 47.2in top 1RYPT4 31.5H | 47.2W | 47.2D (in)

Standard weight: 119lbs Weighted option: 313lbs



Ryno Combo table with 94.5 x 47.2in top 1RYPT6 31.5H | 94.5W | 47.2D (in)

Standard weight: 218.2lbs Weighted option: 606.3lbs


















KEY FEATURES

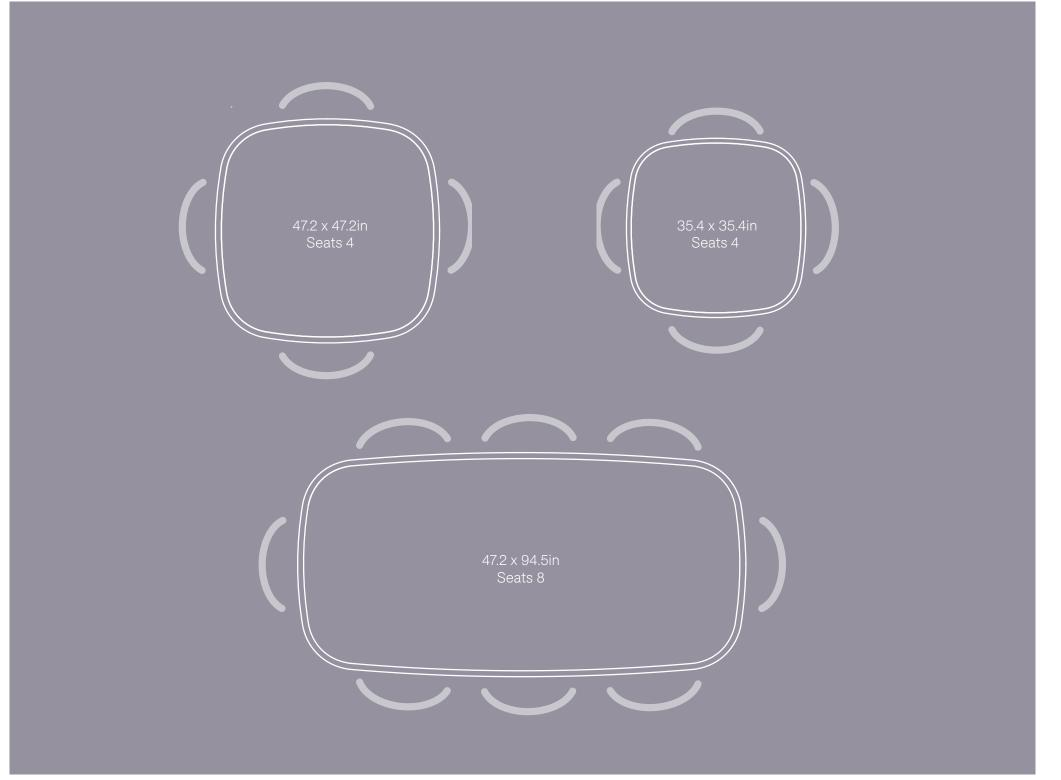
- ightarrow Durable polyethylene pedestal base is damage-resistant, reduces ligature risks and cannot be weaponized unlike conventional table legs
- \rightarrow Hygienic wipe-clean laminate table top with anti-spill edging
- ightarrow Smoothly rounded edges with soft-touch edging for safety
- ightarrow Wheelchair accessible design, compliant with ADA and DDA requirements (applies to 47.2x 47.2in and 94.5 x 47.2in sizes)
- \rightarrow Polyethylene material is compliant with flammability standards UL94 HB & BS 5852:2006

OPTIONS

- ightarrow Heavily weighted or hidden floor fixing option
- \rightarrow Grey-edged top available in Hickory and Grey. Additional options (laminate, plywood edge) also available
- \rightarrow Optionally made with 40% recycled content
- \rightarrow Base available in several versatile colors:







See for yourself...

To arrange a demonstration or book a visit to our showroom, please call 800.496.9324

Pineapple USA 7105 19 Mile Rd, Sterling Heights, MI 48314



800.496.9324



inquiries@pineapplecontracts.com



us.pineapplecontracts.com

